

# Analytical Review Q4 & Year 2021 Results



## Disclaimer

Investors are cautioned that this presentation contains forward-looking statements that involve risks and uncertainties. The Company undertakes no obligation publicly to update or revise any forward-looking statements, whether because of new information, future events, or otherwise. actual results, performance, or achievements could differ from those expressed or implied in such forward-looking statements.

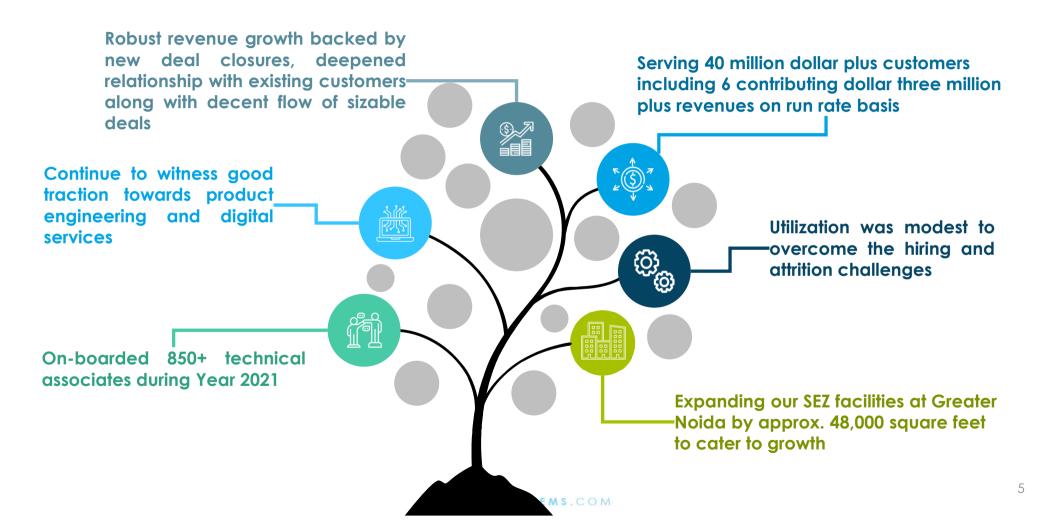
### Key Highlights Year 2021

	Revenue	₹ 1,155.64Cr (US\$ 156.52M)	← EB	← EBITDA : ₹161.46Cr (US\$ 21.87M)				
9 <u>6</u>	YoY Growth	+ve 31.23%		13.97	13.27			
Y	Key Wins	30		Year 2021	Year 2020	_		
	Net Profit	₹ 141.44Cr (US\$ 19.16M)		EBITDA Revenue (%) Shareholder and Cash Balance				
	Earnings Per Share		As at Dec 31, 2021	I	n ₹ In US\$			
<u>)</u>		₹ 11.85	Share Holder Funds Net Cash Balance		0.30Cr US\$ 61.92M 7.45Cr US\$ 37.32M			

# Key Highlights Q4 2021

Revenue	₹ 328.65Cr (US\$ 44.01M)	← EBITDA : ₹45.10Cr (US\$ 6.04M) →					
<mark>®</mark> ନ୍ତ Growth	YoY +ve38.88% QoQ +ve7.48%	13.72	16.06	15.98			
Key Wins	8	Q4 2021	Q4 2020	Q3 2021			
Net Profit	₹ 32.79Cr (US\$ 4.37M)	EBITDA Revenue (%) Key Balance Sheet Data					
Earnings Per Share	₹ 2.77	Receivable Unbilled	<b>Dec 31, 2021</b> ₹ 177.98Cr ₹ 52.86Cr	<b>Dec 31, 2020</b> ₹ 131.25Cr ₹ 22.21Cr			
		Day Sales Outstanding	50 Days	53 Days			

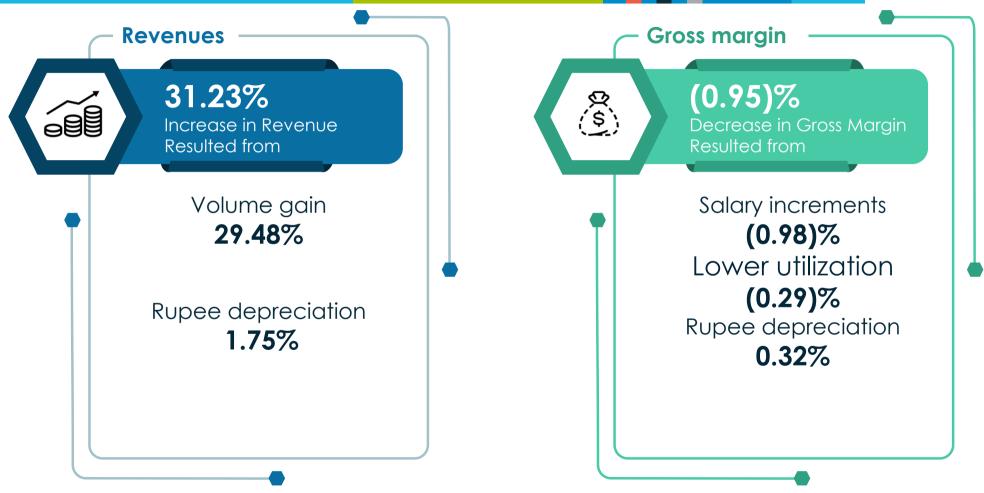
### Key Highlights



#### Financial Performance – Contribution Analysis – FY 2021

Figures in	м	• Year 2021•		•Year	2020 —
		₹	US\$	₹	US\$
Revenues	• •	11,556.39	156.52	8,805.91	119.16
Cost of revenues	• •	7,431.44	100.65	5,579.22	75.50
Gross margin	• •	4,124.95	55.87	3,226.69	43.66
	• •	35.69%		36.64%	
	• •				
SG & A Expenses	• •	2,510.39	34.00	2,058.28	27.86
	• •	21.72%		23.37%	
EBITDA	• •	1,614.56	21.87	1,168.41	15.80
	• •	13.97%		13.27%	
Depreciation and amortization	• •	276.93	3.75	256.04	3.46
EBIT before exceptional items	• •	1,337.64	18.12	912.37	12.34
Exceptional Items	• •	-	-	18.65	0.25
EBIT	• •	1,337.64	18.12	893.72	12.09
Interest expense	• •	(49.12)	(0.66)	(56.66)	(0.77)
Other income (net)	• •	412.20	5.58	125.15	1.70
Income before income tax	• •	1,700.72	23.04	962.21	13.02
Income tax expense	• •	286.36	3.88	144.22	1.95
Net earnings	• •	1,414.36	19.16	817.99	11.07

### Revenue and Gross Margin Analysis – FY 2021

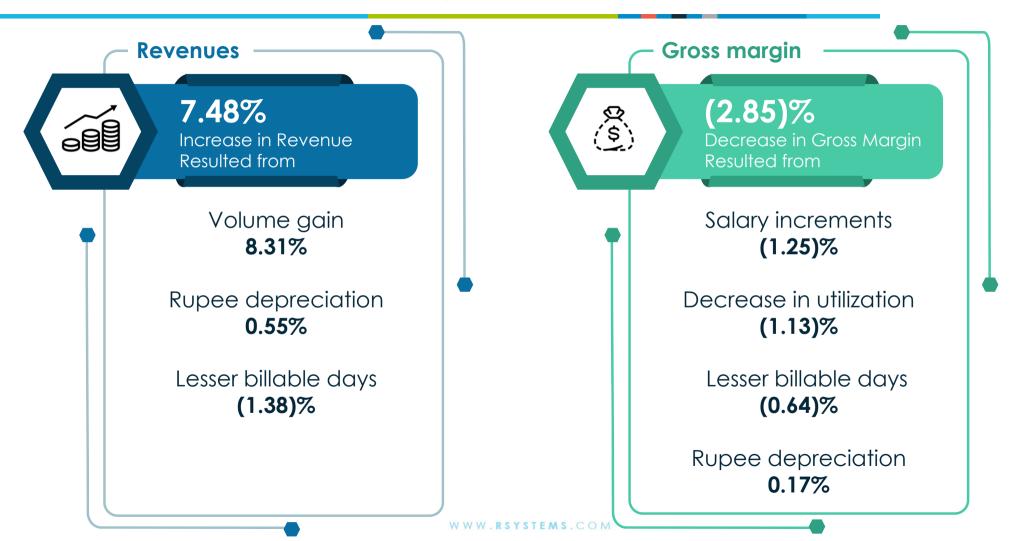


\* Rupee depreciation mainly against Euro

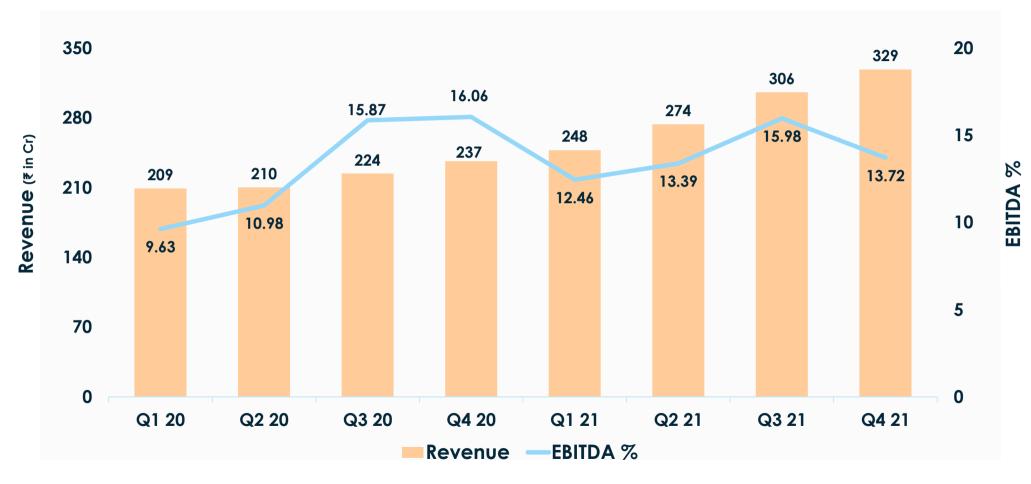
### Financial Performance – Contribution Analysis – Q4 2021

Figures in <i>I</i>	•	• Q4 2021		• • Q4 2020		• • Q3 2021 — •	
		₹	US\$	₹	US\$	₹	US\$
Revenues	• •	3,286.46	44.01	2,366.41	32.12	3,057.74	41.39
Cost of revenues	• •	2,143.49	28.71	1,477.94	20.06	1,907.23	25.81
Gross margin	•	1,1 <b>42.97</b>	15.30	888.47	12.06	1,150.51	15.58
	• •	34.78%		37.55%		37.63%	
	•						
SG & A Expenses	• •	691.94	9.26	508.47	6.90	661.98	8.96
	• •	21.05%		21.49%		21.65%	
EBITDA	• •	451.03	6.04	380.00	5.16	488.53	6.62
	• •	13.72%		16.06%		15.98%	
Depreciation and amortization	• •	79.61	1.07	59.73	0.81	71.33	0.97
EBIT before exceptional items	• •	371.42	4.97	320.27	4.35	417.20	5.65
Exceptional Items	• •	-	-	18.65	0.25	-	-
EBIT	• •	371.42	4.97	301.62	4.10	417.20	5.65
Interest expense	• •	(13.69)	(0.18)	(14.42)	(0.20)	(11.98)	(0.16)
Other income (net)	• •	50.51	0.66	44.53	0.60	61.51	0.83
Income before income tax	• •	408.24	5.45	331.73	4.50	466.73	6.32
Income tax expense	• •	80.31	1.08	38.74	0.53	90.78	1.23
Net earnings	• •	327.93	4.37	292.99	3.97	375.95	<b>5.09</b>

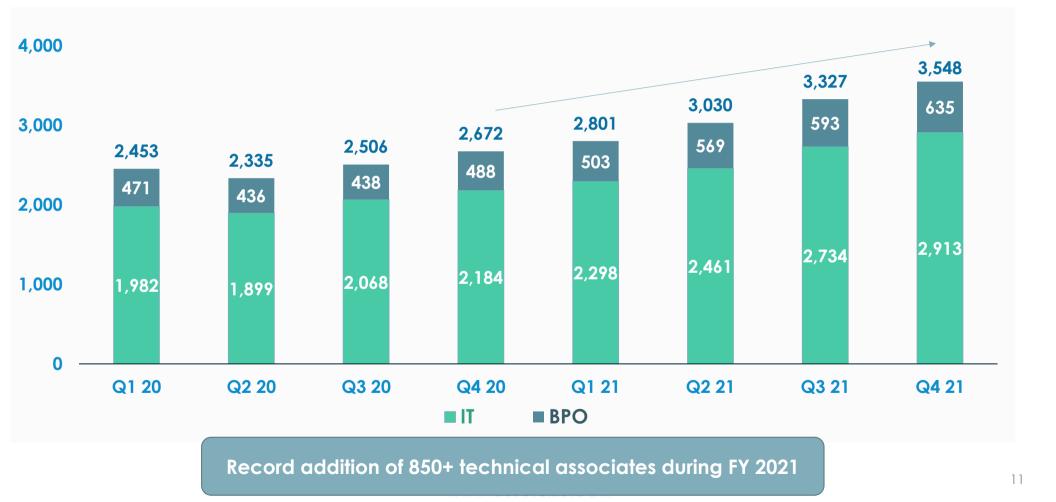
### Revenue and Gross Margin Analysis - Q4 2021



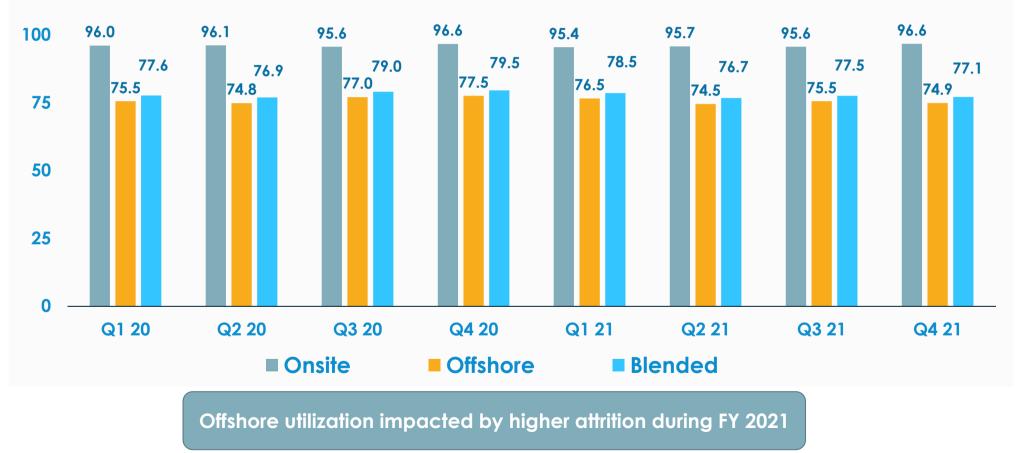
#### Big Picture – Revenue & EBITDA %age



# Billable Associates 🎁







### Revenue Breakdown



Client Concentration (%)



#### WWW.RSYSTEMS.COM

### Summing Up and Looking Ahead

{@}

:

11

11

Record revenue growth and surpassed the key milestone of USD 150 mn in annual revenues

Safety and wellbeing of employees is utmost in evaluating Work-From-Office or hybrid working

Continue to invest in sales, pre-sales and in newer technologies, to unleash next-gen digital evolution

Continue to maintain additional bandwidth to offset near term attrition challenges and to pursue growth

Business outlook continues to be positive with strong demand environment



#### Focus for 2022

- Partnering with customers in navigating their successful digital transformations
- Expanding Infra to cater to growth
- Expand margins by efficient operations, improved realization rates and revenue growth
- Strong balance sheet for future growth





# Thank You

#### **Nand Sardana**

Chief Financial Officer Tel # 0120 – 4303506 Email: <u>nand.sardana@rsystems.com</u>

#### Kumar Gaurav

AVP Finance & Accounts Tel # 0120 - 4082650 Email: <u>kumar.gaurav@rsystems.com</u>

#### **Bhasker Dubey**

Company Secretary & Compliance Officer Tel # 0120 - 4303566 Email: <u>bhasker.dubey@rsystems.com</u>

#### Worldwide Headquarter

R Systems International Ltd. C - 40, Sector - 59, Noida 201307 (UP), India P: (+91) 120-430-3500 F: (+91) 120-258-7123

#### **USA** Corporate Office

R Systems Inc. 5000 Windplay Drive, El Dorado Hills, CA 95762 P: (+1) 916-939-9696 (+1) 800-355-5159 F: (+1) 916-939-9697